Experimental Analysis of a Self-Homogenization of the Fuel Spray in the 3d-Pm Engine

Arun V Rejus Kumar and A. Sagai Francis Britto

Abstract--- The advantages of homogeneous combustion in internal combustion (I.C.) engines are well known and many research groups all over the world are working on its practical realization. Recently, the present authors have proposed a new combustion concept that fulfils all requirements to perform homogeneous combustion in I.C. engines using the Porous Medium Combustion Engine, called "PM -engine". This is an I.C. engine with the following processes realized in a porous medium: internal heat recuperation, fuel injection and vaporization, mixing with air, homogenization, 3 Dthermal self-ignition followed by a homogeneous combustion. Figure 1 shows the simplest case of the operation of a PM-engine, where the PM-combustion chamber is mounted in engine head. During the intake stroke it is weak influence of the PM-heat capacitor on the in-cylinder air thermodynamic conditions. Heat exchange process (nonadiabatic compression) increases with continuing compression, and at the TDC the whole combustion air is closed in the PM volume. Near the TDC of compression the fuel is injected in to PM volume and very fast fuel vaporization and mixing with air occur in 3D-structure of PM-engine. The selfignition process and homogeneous combustion occur in PM volume close to the TDC.

Keywords--- Experimental Analysis, Self-Homogenization, 3d-Pm Engine.

I. INTRODUCTION

The main features of the PM-engine are the following:

- 1. Very low emissions level due to homogeneous combustion and controlled temperature in the PM combustion zone (e.g. NOx between 100 and 300 mg/kWh for the (A/F) ratio from 1 to 5;. CO can be reduced by several times; (almost) eliminated soot formation).
- 2. Theoretically higher cycle efficiency due to similarity to the Carnot cycle.
- 3. Very low combustion noise due to significantly reduced pressure peaks.
- 4. Nearly constant and homogeneous combustion temperature field in the PM volume.
- 5. Very fast combustion.
- 6. Multi-fuel system.
- 7. May operate with homogeneous charge: from stoichiometric to very lean mixture compositions.
- 8. Weak effect of in-cylinder flow structure, turbulence or spray atomization.

Arun V Rejus Kumar, Assistant Professor, Department of Mechanical Engineering, BIST, BIHER, Bharath Institute of Higher Education & Research, Selaiyur, Chennai.

A. Sagai Francis Britto, Research Scholar, DST- JRF (INSPIRE Fellow), Department of Mechanical Engineering, BIST, BIHER, Bharath Institute of Higher Education & Research, Selaiyur, Chennai.

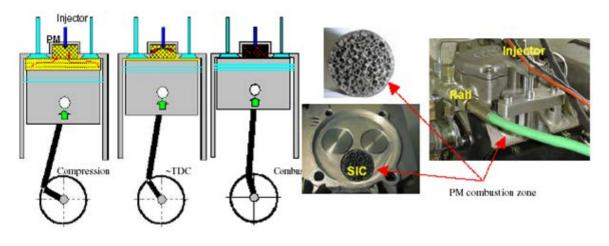


Figure 1: (left) PM engine Principle; (Right) View of PM engine head and Si C reactor

The nature of the mixture formation and the followed combustion processes realized in a direct injection engines, indicate a lack of mechanisms for controlling the mixture formation and homogenization of the sequence of process and, hence, do not allow homogeneous combustion. The entire homogenization, however, is necessary for significant reductions of engine emissions in primary combustion [1,2]. There is also no doubt today, that the future trend of development means *homogenisation* of the combustion process with a goal to develop such combustion systems that could operate under part to full loads with homogeneous combustion. Such a new concept has been recently proposed by Durst & Weclas [3,4] and is discussed in this paper. It has not only been studied theoretically but has been technically realized.

II. HOMOGENEOUS COMBUSTION

Homogeneous combustion in an IC engine is defined as a process characterized by a 3D-ignition of the homogeneous charge with simultaneous volumetric-combustion, hence, ensuring a homogeneous temperature field. According to the definition given above, three steps of the mixture formation and combustion may be selected that define the ability of a given combustion system to operate as a homogeneous combustion system:

- Homogenization of charge.
- Ignition conditions.
- Combustion process and temperature field.

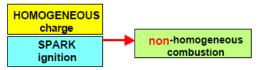
Four different ignition techniques may be selected:

- Local ignition (e.g. spark plug).
- Thermal self-ignition (e.g. compression ignition).
- Controlled auto-ignition (e.g. low temperature chemical ignition).
- 3D-thermal PM -self-ignition (3D-grid-structutre of a high temperature).

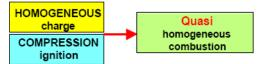
The last considered ignition system, has been recently proposed by Durst & Weclas [3,5,6] and uses a 3Dstructured porous medium (PM) for the volumetric ignition of homogeneous charge. The PM has homogeneous surface temperature over the most of the PM-volume, higher than the ignition temperature.

In this case the PM-volume defines the combustion chamber volume. Thermodynamically speaking, the porous medium is here characterized by a high heat capacity and by a large specific surface area. As a model, we could consider the 3D-structure of the porous medium as a large number of "hot spots" homogeneously distributed throughout the combustion chamber volume. Because of this feature a thermally controlled 3D-ignition can be achieved. Additionally, the porous medium controls the temperature level of the combustion chamber permitting the NOx level control almost independently of the engine load or of the (A/F) ratio. Let us consider four possible combustion modes of a homogeneous charge:

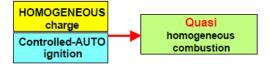
1.Homogeneous charge with local ignition



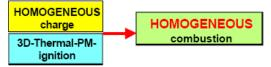
2. Homogeneous charge with compression ignition



3. Homogeneous charge with controlled auto-ignition



4. Homogeneous charge with 3D-thermal self-ignition in PM-volume



It is the latter which is realized in the PM-engine proposed by Durst & Weclas [3,4].



Figure 2: View of Magnified SiC foam Structure

International Journal of Psychosocial Rehabilitation, Vol. 23, Issue 04, 2019 ISSN: 1475-7192

III. POROUS MEDIUM (PM) TECHNOLOGY

The porous medium technology for IC engines means here the utilization of specific features of a highly porous media for supporting and controlling the mixture formation and combustion processes in I.C.engines. The employed specific features of PM are directly related to a very effective heat transfer and very fast flame propagation within the PM. A close view of a magnified 3D-structure of SiC ceramic foam is given in Figure 2.

Generally, the most important parameters of PM for application to engine combustion technology can be summarized as follows: heat capacity, specific surface area, heat transport properties (radiation, conductivity), transparency for fluid flow, spray and flame propagation, pore sizes, pore density, pore structure, thermal resistance of the material, mechanical resistance and mechanical properties under heating and cooling conditions, PM material surface properties. For IC engine application, the thermal resistance of the porous medium is one of the most important parameter defining its applicability of a given material to combustion in engine. A view of the thermal test of SiC-reactors for engine application is shown in Fig. 3. (in the next page)



Figure 3: View of the SiC reactors under thermal test for engine application

IV. PRINCIPLE OF THE PM-ENGINE

The PM-engine is here defined as an internal combustion engine with the following processes realized in a porous medium: internal heat recuperation, fuel injection, fuel vaporization, mixing with air, homogenization of charge, 3D-thermal self-ignition followed by a homogeneous combustion. PM-Engine may be classified with respect to the heat recuperation as:

- Engine with periodic contact between PM and working gas in cylinder (closed chamber).
- Engine with permanent contact between PM and working gas in cylinder (open chamber).

On the other hand, possible positioning of the PM combustion chamber in engine can be used to design different engines:

- Cylinder head (PM is stationary).
- Cylinder (PM is stationary).
- Piston (PM moves with piston).

One of the most interesting features of PM -engine is its multi-fuel performance. Independently of the fuel used, this engine is a self-ignition engine characterized by its 3D-thermal ignition in porous medium. Finally, the PM-engine concept may be applied to both two and four-stroke cycles. Owing to the differences in thermodynamic conditions, the PM-engine cycle has to be separately analysed for closed and open chambers, as described below.

PM-engine with closed chamber

Let us start an analysis of the PM-engine cycle with a case of closed PM chamber, i.e. engine with a periodic contact between working gas and PM-heat recuperator (Fig. 4). At the end of the expansion stroke the valve controlling timing of the PM-chamber closes and fuel is injected in the PM-volume. This volume represents in thermodynamic sense a low pressure chamber and a long time is available for fuel injection and its vaporization in the PM. These processes may continue through exhaust, intake and compression strokes (see Fig. 4)

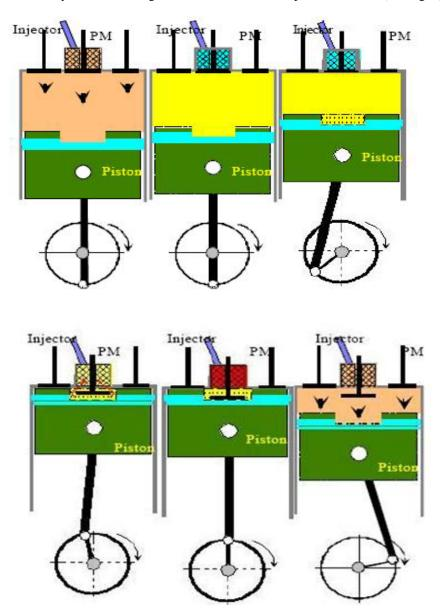


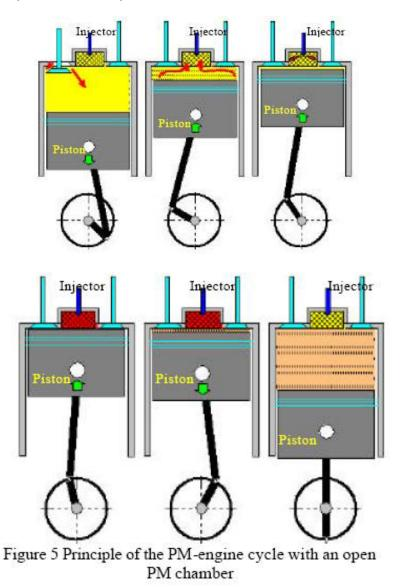
Figure 4: Principle of the PM engine cycle with a closed PM chamber

Near the TDC of compression the valve in PM chamber opens and the compressed air flows from the cylinder into the hot PM volume containing fuel vapours. Very fast mixing of the gaseous charge occurs and the resulting mixture is ignited in the whole PM volume.

The resulting heat release process performs simultaneously in the whole PM volume. The three essential conditions for a homogeneous combustion are here fulfilled: homogenization of charge in PM -volume, 3D-thermal self-ignition in PM and volumetric combustion with a homogeneous temperature field in PM-volume. Additionally, the PM -material deals as a heat capacitor and, hence, controls the combustion temperature.

PM-engine with open chamber

Another possible realization of the PM-engine is a combustion system characterized by a permanent contact between working gas and PM-volume, as schematically shown in Figure 5. Here, it is assumed that the PM-combustion chamber is mounted in the engine head. During the intake stroke there is a weak influence of the PM-heat capacitor on the in-cylinder air thermodynamic conditions.



Also during the early compression stroke, only a small amount of air is in contact with hot porous medium. The heat exchange process (non-isentropic compression) increases with continuing compression, and at the TDC the

whole combustion air is closed in the PM volume. Near the TDC of compression the fuel is injected in to PM volume and very fast fuel vaporization and mixing with air occur in 3D-structure of PM-volume.

Again, the requested 3D-thermal self-ignition of the resulting mixture follows in PM-volume together with a volumetric combustion characterized by a homogeneous temperature distribution in PMcombustion volume. Again, all necessary conditions for homogeneous combustion are fulfilled in the PMcombustion chamber.

Thermodynamics of PM-engine: thermodynamic model and theoretical considerations

The essential parts of the thermodynamic model to study the proposed engine cycle are presented in Figure 6. The model considerations are based on two parts: a cylinder with a working gas and a porous-medium heat capacitor as needed in the working cycle that can be thermally coupled with or decoupled from the cylinder content, e.g. see also [5,6]. It is assumed that no time elapses during the thermal coupling (i.e. heat exchange), and the heat capacitor has a very large heat capacitance in comparison with that of gas in the cylinder.

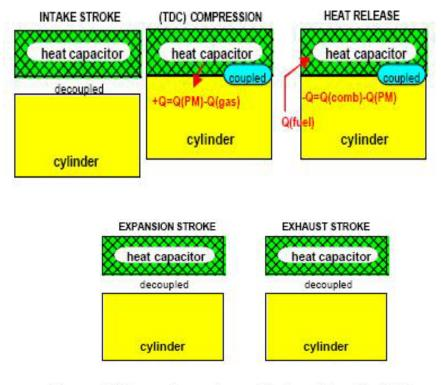
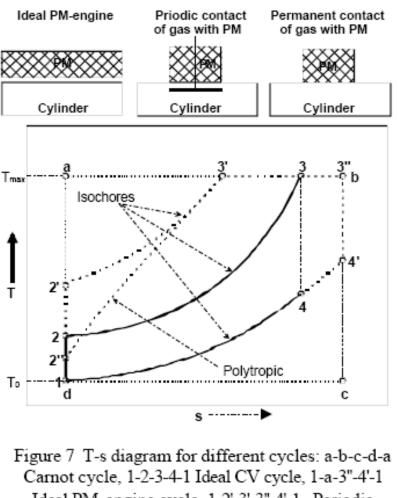
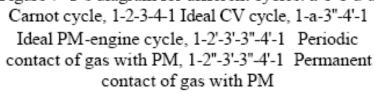


Figure 6 Thermodynamic model describing the PMengine cycle

This allows the modeling of the condition that the temperature remains constant during the heat exchange between the heat capacitor and the cylinder content. Figure 7 presents T-s diagram comparing the above PM-cycle with a Carnot cycle and with a conventional constant volume (CV) combustion cycle. For this analysis it is assumed, that all the cycles operate at the same maximum temperature.





The Carnot cycle is realized along two isotherms (a-b and c-d) and two isentropes (d-a and b-c). Thus, the area ab-c-d-a represents the work done by this ideal cycle operating between temperatures T0 and Tmax. For the same temperature limits, the conventional (CV) engine cycle cannot follow the Carnot cycle on the 1-2 line owing to the limitation set by the maximum temperature and corresponding maximum pressure. The cycle efficiency for the ideal CV cycle (Otto) 1-2-3-4-1 is

$$P_{(CV)}$$
? 1? $\frac{Q_{out}}{Q_{in}}$? 1? $\frac{C_v(T_4?T_1)}{C_v(T_3?T_2)}$

In the case of the ideal PM engine cycle, the engine can in the limit reach point a similarly to the Carnot cycle. However, as far as the expansion stroke is considered, it can only follow the line in the T-s diagram of the conventional CV engine cycle (4'-1). For the idealized PM-engine cycle 1-a- 3''-4'-1, the efficiency is

$$?_{(PM)(i)}?1?\frac{Q_{out}}{Q_{in}}?1?\frac{C_{v}(T_{4}?T_{1})}{RT_{3}\ln^{2}_{2}\frac{V_{3}?}{V_{a}?}}$$

For a more realistic PM-engine cycle with periodic contact of gas with PM material 1-2'-3'-3''-4'-1

$$?_{(PM)(Periodic)}?1?\frac{Q_{out}}{Q_{in}}?1?\frac{C_{v}(T_{4'}?T_{1})}{C_{v}(T_{3'}?T_{2'})?RT_{3}\ln^{2}_{2}\frac{V_{3'}}{V_{3}}?}$$

For a more realistic PM -engine cycle with permanent contact of gas with PM material 1-2"-3'-3"-4'-1:

$$?_{(PM)(Parmanent)}?1?\frac{Q_{out}}{Q_{in}}?1?\frac{C_{v}(T_{4'}?T_{1})}{C(T_{3'}?T_{2''})?RT_{3}\ln^{2}_{2}V_{3''}?}$$

More detailed thermodynamic analysis of the PMengine cycle may be found in [3, 7].



Figure 8 View of the test engine with CR injection system




Figure 9 View of the high pressure pump with E-driver and flexible high pressure pipe

International Journal of Psychosocial Rehabilitation, Vol. 23, Issue 04, 2019 ISSN: 1475-7192

V. PRACTICAL REALIZATION OF PMENGINE

To demonstrate the practical realization of the PMengine concept with open chamber a single cylinder DI Diesel engine was adopted to operate as a PM-engine with a PM -combustion reactor mounted in the engine head. A view of the single-cylinder test engine with a common-rail injection system is shown in Figure 8. A high pressure pump of CR injection system is externally driven by E-motor. The high pressure pump was connected with the rail with a flexible high pressure (max. 180MPa) pipe (see Fig 9).

SiC reactor was mounted in the engine head in a free space between intake and exhaust valves, as shown in Figure 10.





Figure 10 Top and bottom view of the PM-engine head with SiC reactor mounted in space between valves

VI. FIRST RESULTS AND POTENTIAL OF PMENGINE

As already mentioned, the main features of the PMengine can be given as follows:

• Very low emissions level due to homogeneous combustion and controlled temperature in the PMcombustion volume (for test engine without any optimization work): Measured NOx between 100 and 300 mg/kWh for the (A/F) ratio from 1 to 5 (the basic test engine NOx level was approx. 3000 to 5000 mg/kWh); Measured CO could be reduced by a factor of 5 comparing to the basic test engine; The experiments showed that it is possible to (almost) eliminate the soot formation.

- Theoretically higher cycle efficiency due to similarity to the Carnot cycle.
- Lowe compression ratio may be used.
- Very low combustion noise due to significantly reduced pressure peaks.
- Nearly constant and homogeneous combustion temperature field.
- Very fast combustion yielding good engine performance.
- Multi-fuel combustion system.
- May operate with homogeneous charge: from stoichiometric to very lean mixture compositions.
- Mixture formation and combustion processes are almost independent of in-cylinder flow structure, of turbulence or of spray atomization. The above points show that the PM-engine concept satisfies required conditions for homogeneous combustion with a controlled temperature field in the combustion zone. The-PM-concepts offers the realization of IC engines with emissions level of the primary combustion process being close to the long time requested zero-emission. Thus, PM-engine concept has the potential to realize a near-zero emission engines under both part and full load operational conditions. In a conventional DI engine the in-cylinder flow structure and turbulence play an important role for the mixture formation and combustion processes. In the case of the PM-engine the role of the intake system is to supply a required mass of air in to the cylinder. Instead of the fuel spray atomization very important in conventional DI engines, the PM-engine requires only a spatial distribution of the fuel throughout the PM volume. In the authors experiments a self homogenization of the fuel spray in the 3D-PM structure was observed and details are under investigation. The fuel spray (even if high injection pressure is used) is immediately destroyed and the spray impuls are spreads over the large specific surface area and over entire volume of the PM combustion chamber. First experiments have also indicated very effective secondary atomisation to be present for the liquid jets injected onto the PM surface.

VII. CONCLUSIONS

A new kind of an internal combustion engine is presented in the paper. The so-called PM-engine offers the realization of fully homogeneous combustion with a controlled temperature in the PM-combustion zone independently of the engine operational conditions. The temperature control is directly driven by the heat recuperation in the porous medium (heat capacitor). The significantly constant temperature distribution over the cycle and corresponding cylinder pressure distribution for the PM-engine is responsible for the higher cycle efficiency and very low combustion noise as compared to conventional DI engines. The multifuel properties of the PM -engine cycle permits a wide application range and offer new engine concepts to be realized. The PM-engine may use all components known in conventional engines, and only optimization of injection nozzle is required. New research aspects come out of the present work and are mainly related to the porous medium: from the optimisation

of its thermal-mechanical properties, choice of its pores structure and density to the development of completely new materials and structures.

REFERENCES

- [1] Thooyamani, K.P., Khanaa, V., & Udayakumar, R. (2014). Virtual instrumentation based process of agriculture by automation. *Middle-East Journal of Scientific Research*, 20(12): 2604-2612.
- [2] Udayakumar, R., Kaliyamurthie, K.P., & Khanaa, T.K. (2014). Data mining a boon: Predictive system for university topper women in academia. *World Applied Sciences Journal*, 29(14): 86-90.
- [3] Anbuselvi, S., Rebecca, L.J., Kumar, M.S., & Senthilvelan, T. (2012). GC-MS study of phytochemicals in black gram using two different organic manures. *J Chem Pharm Res.*, *4*, 1246-1250.
- [4] Subramanian, A.P., Jaganathan, S.K., Manikandan, A., Pandiaraj, K.N., Gomathi, N., & Supriyanto, E. (2016). Recent trends in nano-based drug delivery systems for efficient delivery of phytochemicals in chemotherapy. *RSC Advances*, 6(54), 48294-48314.
- [5] Thooyamani, K.P., Khanaa, V., & Udayakumar, R. (2014). Partial encryption and partial inference control based disclosure in effective cost cloud. *Middle-East Journal of Scientific Research*, 20(12), 2456-2459.
- [6] Lingeswaran, K., Prasad Karamcheti, S.S., Gopikrishnan, M., & Ramu, G. (2014). Preparation and characterization of chemical bath deposited cds thin film for solar cell. *Middle-East Journal of Scientific Research*, 20(7), 812-814.
- [7] Maruthamani, D., Vadivel, S., Kumaravel, M., Saravanakumar, B., Paul, B., Dhar, S.S., Manikandan, A., & Ramadoss, G. (2017). Fine cutting edge shaped Bi2O3rods/reduced graphene oxide (RGO) composite for supercapacitor and visible-light photocatalytic applications. *Journal of colloid and interface science*, 498, 449-459.
- [8] Gopalakrishnan, K., Sundeep Aanand, J., & Udayakumar, R. (2014). Electrical properties of doped azopolyester. *Middle-East Journal of Scientific Research*, 20(11). 1402-1412.
- [9] Subhashree, A.R., Parameaswari, P.J., Shanthi, B., Revathy, C., & Parijatham, B.O. (2012). The reference intervals for the haematological parameters in healthy adult population of chennai, southern India. *Journal of Clinical and Diagnostic Research: JCDR*, 6(10), 1675-1680.
- [10] Niranjan, U., Subramanyam, R.B.V., & Khanaa, V. (2010, September). Developing a web recommendation system based on closed sequential patterns. In *International Conference on Advances in Information and Communication Technologies*, 101, 171-179. Springer, Berlin, Heidelberg.
- [11] Slimani, Y., Baykal, A., & Manikandan, A. (2018). Effect of Cr3+ substitution on AC susceptibility of Ba hexaferrite nanoparticles. *Journal of Magnetism and Magnetic Materials*, 458, 204-212.
- [12] Premkumar, S., Ramu, G., Gunasekaran, S., & Baskar, D. (2014). Solar industrial process heating associated with thermal energy storage for feed water heating. *Middle East Journal of Scientific Research*, 20(11), 1686-1688.
- [13] Kumar, S.S., Karrunakaran, C.M., Rao, M.R.K., & Balasubramanian, M.P. (2011). Inhibitory effects of Indigofera aspalathoides on 20-methylcholanthrene-induced chemical carcinogenesis in rats. *Journal of carcinogenesis*, 10.
- [14] Beula Devamalar, P.M., Thulasi Bai, V., & Srivatsa, S.K. (2009). Design and architecture of real time webcentric tele health diabetes diagnosis expert system. *International Journal of Medical Engineering and Informatics*, 1(3), 307-317.
- [15] Ravichandran, A.T., Srinivas, J., Karthick, R., Manikandan, A., & Baykal, A. (2018). Facile combustion synthesis, structural, morphological, optical and antibacterial studies of Bi1– xAlxFeO3 ($0.0 \le x \le 0.15$) nanoparticles. *Ceramics International*, 44(11), 13247-13252.
- [16] Thovhogi, N., Park, E., Manikandan, E., Maaza, M., & Gurib-Fakim, A. (2016). Physical properties of CdO nanoparticles synthesized by green chemistry via Hibiscus Sabdariffa flower extract. *Journal of Alloys and Compounds*, 655, 314-320.
- [17] Thooyamani, K.P., Khanaa, V., & Udayakumar, R. (2014). Wide area wireless networks-IETF. *Middle-East Journal of Scientific Research*, 20(12), 2042-2046.
- [18] Sundar Raj, M., Saravanan, T., & Srinivasan, V. (2014). Design of silicon-carbide based cascaded multilevel inverter. *Middle-East Journal of Scientific Research*, 20(12), 1785-1791.
- [19] Achudhan, M., Jayakumar M.P. (2014). Mathematical modeling and control of an electrically-heated catalyst. *International Journal of Applied Engineering Research*, 9(23), 23013.

- [20] Thooyamani, K.P., Khanaa, V., & Udayakumar, R. (2013). Application of pattern recognition for farsi license plate recognition. *Middle-East Journal of Scientific Research*, *18*(12), 1768-1774.
- [21] Jebaraj, S., Iniyan S. (2006). Renewable energy programmes in India. *International Journal of Global Energy Issues*, 26(43528), 232-257.
- [22] Sharmila, S., & Jeyanthi Rebecca, L. (2013). Md Saduzzaman., Biodegradation of domestic effluent using different solvent extracts of Murraya koenigii. *J Chem and Pharm Res*, 5(2), 279-282.
- [23] Asiri, S., Sertkol, M., Guner, S., Gungunes, H., Batoo, K.M., Saleh, T.A., Manikandan A., & Baykal, A. (2018). Hydrothermal synthesis of CoyZnyMn1-2yFe2O4 nanoferrites: magneto-optical investigation. *Ceramics International*, 44(5), 5751-5759.
- [24] Rani, A.J., & Mythili, S.V. (2014). Study on total antioxidant status in relation to oxidative stress in type 2 diabetes mellitus. *Journal of clinical and diagnostic research: JCDR*, 8(3), 108-110.
- [25] Karthik, B. (2014). Arulselvi, Noise removal using mixtures of projected gaussian scale mixtures. *Middle-East Journal of Scientific Research*, 20(12), 2335-2340.
- [26] Karthik, B., Arulselvi, & Selvaraj, A. (2014). Test data compression architecture for low power VLSI testing. *Middle East Journal of Scientific Research*, 20(12), 2331-2334.
- [27] Vijayaragavan, S.P., Karthik, B., & Kiran Kumar, T.V.U. (2014). Privacy conscious screening framework for frequently moving objects. *Middle-East Journal of Scientific Research*, 20(8), 1000-1005.
- [28] Kaliyamurthie, K.P., Parameswari, D., & Udayakumar, R. (2013). QOS aware privacy preserving location monitoring in wireless sensor network. *Indian Journal of Science and Technology*, *6*(5), 4648-4652.
- [29] Silambarasu, A., Manikandan, A., & Balakrishnan, K. (2017). Room-temperature superparamagnetism and enhanced photocatalytic activity of magnetically reusable spinel ZnFe 2 O 4 nanocatalysts. *Journal of Superconductivity and Novel Magnetism, 30*(9), 2631-2640.
- [30] Jasmin, M., Vigneshwaran, T., & Beulah Hemalatha, S. (2015). Design of power aware on chip embedded memory based FSM encoding in FPGA. *International Journal of Applied Engineering Research*, *10*(2), 4487-4496.
- [31] Philomina, S., & Karthik, B. (2014). Wi-Fi energy meter implementation using embedded linux in ARM 9. *Middle-East Journal of Scientific Research*, 20, 2434-2438.
- [32] Vijayaragavan, S.P., Karthik, B., & Kiran Kumar, T.V.U. (2014). A DFIG based wind generation system with unbalanced stator and grid condition. *Middle-East Journal of Scientific Research*, 20(8), 913-917.
- [33] Rajakumari, S.B., & Nalini, C. (2014). An efficient data mining dataset preparation using aggregation in relational database. *Indian Journal of Science and Technology*, 7, 44-46.
- [34] Karthik, B., Kiran Kumar, T.V.U., Vijayaragavan, P., & Bharath Kumaran, E. (2013). Design of a digital PLL using 0.35 Î¹/4m CMOS technology. *Middle-East Journal of Scientific Research*, *18*(12), 1803-1806.
- [35] Sudhakara, P., Jagadeesh, D., Wang, Y., Prasad, C.V., Devi, A.K., Balakrishnan, G., Kim B.S., & Song, J.I. (2013). Fabrication of Borassus fruit lignocellulose fiber/PP composites and comparison with jute, sisal and coir fibers. *Carbohydrate polymers*, 98(1), 1002-1010.
- [36] Kanniga, E., & Sundararajan, M. (2011). Modelling and characterization of DCO using pass transistors. In *Future Intelligent Information Systems*, 86(1), 451-457. Springer, Berlin, Heidelberg.
- [37] Sachithanandam, P., Meikandaan, T.P., & Srividya, T. Steel framed multi storey residential building analysis and design. *International Journal of Applied Engineering Research*, 9(22), 5527-5529.
- [38] Kaliyamurthie, K.P., Udayakumar, R., Parameswari, D., & Mugunthan, S.N. (2013). Highly secured online voting system over network. *Indian Journal of Science and Technology*, 6(S6), 4831-4836.
- [39] Sathyaseelan, B., Manikandan, E., Lakshmanan, V., Baskaran, I., Sivakumar, K., Ladchumananandasivam, R., Kennedy, J., & Maaza, M. (2016). Structural, optical and morphological properties of post-growth calcined TiO2 nanopowder for opto-electronic device application: Ex-situ studies. *Journal of Alloys and Compounds*, 671, 486-492.
- [40] Saravanan, T., Sundar Raj M., & Gopalakrishnan K. (2014). SMES technology, SMES and facts system, applications, advantages and technical limitations. *Middle East Journal of Scientific Research*, 20(11), 1353-1358.
- [41] Sofiazizi, A., & Kianfar, F. (2015). Modeling and Forecasting Exchange Rates Using Econometric Models and Neural Networks. *International Academic Journal of Innovative Research*, 2(4), 11-27.
- [42] Singh, S.P. (2014). Security Configuration and Performance Analysis of FTP Server. *International Journal of Communication and Computer Technologies*, 2(2), 106-109.
- [43] Bindu, M.V. (2018). Enhancement of Thermal Performance of Solar Parabolic Trough Concentrator-Techniques- Review. Bonfring International Journal of Industrial Engineering and Management Science, 9(3), 16-20.

- [44] Nandhini, P., Vijayasharathy, G., Kokila, N.S., Kousalya, S., & Kousika, T. (2016). An Improved Approach of DWT and ANC Algorithm for Removal of ECG Artifacts. *International Journal of Communication and Computer Technologies*, *4*(2), 82-87.
- [45] Devi, G. (2016). High Speed Image Searching for Human Gait Feature Selection. *International Journal of Communication and Computer Technologies*, 4(2), 88-95.
- [46] Suba, R. And Satheeskumar, R. (2016). Efficient Cluster Based Congestion Control in Wireless Mesh Network. *International Journal of Communication and Computer Technologies*, 4(2), 96-101.
- [47] Amiri, M., & Akkasi, A. (2015). Assessing security challenges in online social networks. *International Academic Journal of Science and Engineering*, 2(4), 1-10.
- [48] Loganya, R., Lavanya, S., Logasangeerani, S., & Thiruveni, M. (2014). Low Power VLSI Architecture forReconfigurable FIR Filter. *International Journal of System Design and Information Processing*, 2(2), 30-33.
- [49] Kiruthika, S., Dhivya, T., & Kiruthika, S.S. (2018). Performance Analysis of Faculty and Students Using Neo 4j. *Bonfring International Journal of Networking Technologies and Applications*, 5(1), 3-5.
- [50] KuthsiyatJahan, S., Chandru, K., Dhanapriyan, B., Kishore Kumar, R., and Vinothraj, G. (2017). SEPIC Converter based Water Driven Pumping System by Using BLDC Motor. *Bonfring International Journal of Power Systems and Integrated Circuits*, 7(1), 7-12.